

Steven J. Molinsky Bill Bliss



Illustrated by Richard E. Hill

Side by Side, 3rd edition Student Book 1

Copyright © 2001 by Prentice Hall Regents Addison Wesley Longman, Inc. A Pearson Education Company. All rights reserved. No part of this publication may be reproduced, stored in a retrieval system, or transmitted in any form or by any means, electronic, mechanical, photocopying, recording, or otherwise, without the prior permission of the publisher.

Pearson Education, 10 Bank Street, White Plains, NY 10606

Vice president, director of publishing: Allen Ascher Editorial manager: Pam Fishman Vice president, director of design and production: Rhea Banker Associate director of electronic production: Aliza Greenblatt Production manager: Ray Keating Director of manufacturing: Patrice Fraccio Digital layout specialist: Wendy Wolf Associate art director: Elizabeth Carlson Interior design: Elizabeth Carlson, Wendy Wolf Cover design: Elizabeth Carlson

Contributing Side by Side Gazette authors: Laura English, Meredith Westfall

Photo credits: p. 25, Walter Hodges/Corbis; p. 26, (top, left) Rhoda Sidney/Stock Boston, (top, right) Stuart Cohen/The Image Works, (bottom, left) Will & Deni McIntyre/Tony Stone Images, NY, (bottom, right) Ariel Skelley/The Stock Market; p. 54, (top) Spencer Grant/Liaison Agency, Inc., (bottom) Bachmann/The Image Works; p. 77, (center) Liane Enkelis/Stock Boston, (left) Bill Horsman/Stock Boston, (right) Robert Nickelsberg/Liaison Agency, Inc.; p. 78, (top) John Coletti/Stock Boston, (second from top) Torleif Svensson/The Stock Market, (second from bottom) Rick Smolan/Stock Boston, (bottom) Monika Graff/Stock Boston; p. 98 (top) Randi Anglin/The Image Works, (second from top) David S. Robbins/Tony Stone Images, NY, (second from bottom) Richemond/The Image Works, (bottom) Tony Stone Images, NY; p. 115, Starr/Stock Boston; p. 116, (top left) Topham/The Image Works, (bottom, left) Paolo Negri/Tony Stone Images, NY, (center) G. Salomone, Granata Press/The Image Works, (right) T & D McCarthy/The Stock Market; p. 140, (top) John Coletti/Stock Boston, (center) Index Stock Photography, (bottom) David Simson/Stock Boston; p. 165, (bottom, right) Eric Sander/Liaison Agency, Inc., (top) Jeff Greenberg/The Image Works, (bottom, left) Lee Snider/The Image Works; p. 166, (top, left) Jeff Greenberg/The Image Works, (top, center) Owen Franken/Corbis, (top, right) David Young-Wolff/Tony Stone Images, NY, (bottom, left) Frank Siteman/Omni-Photo Communications, Inc., (bottom, center) Willie L. Hill/The Image Works, (bottom, right) David Young-Wolff/PhotoEdit.

The authors gratefully acknowledge the contribution of Tina Carver in the development of the original *Side by Side* program.

Library of Congress Cataloging-in-Publication Data

Molinsky, Steven J.

Side by side / Steven J. Molinsky, Bill Bliss, p. cm.

1. English language—Conversation and phrase books. 2. English language—Textbooks for foreign speakers. I. Bliss, Bill. II. Title.

PE1131.M576 2000 428.3'4—dc21

00-044990

ISBN 0-13-026744-9 (Regular Edition)

 $21 \ 22 \ 23 - V082 - 13 \ 12 \ 11 \ 10 \ 09$

ISBN 0-13-111959-1 (Regular Edition with Audio Highlights)

 $18\ 19\ 20\ 21\ 22 - V082 - 13\ 12\ 11$

ISBN 0-13-183934-9 (International Edition)

 $23 \ 24 \ 25 \ 26 - V082 - 15 \ 14 \ 13 \ 12$

CONTENTS

1	To Be: Introduction Personal Information Meeting People	1	8	Singular/Plural Adjectives This/That/These/Those	67
2	To Be + Location Subject Pronouns Classroom Objects	7		Clothing Colors Shopping for Clothing	
	Rooms in the Home Cities and Nationalities Places Around Town		SIDE by SIDE	Gazette	77
3	Present Continuous Tense Everyday Activities	17	9	Simple Present Tense Languages and Nationalities Everyday Activities	79
SIDE by SIDE	Gazette	25	1	Simple Present Tense: Yes/No Questions	
4	To Be: Short Answers Possessive Adjectives Everyday Activities	27	*	Negatives Short Answers Habitual Actions People's Interests and Activities	87
5	To Be: Yes/No Questions Short Answers		SIDE by SIDE	Gazette	97
	Adjectives Possessive Nouns Describing People and Things Weather	35	1	Object Pronouns Simple Present Tense: s vs. non-s Endings Have/Has	
6	To Be: Review Present Continuous Tense: Review			Adverbs of Frequency Describing Frequency of Actions Describing People	99
	Prepositions of Location Family Members Describing Activities and Events	45	D	Contrast: Simple Present and Present Continuous Tenses Adjectives	107
SIDE by SIDE	Gazette	53	χ	Feelings and Emotions Describing Usual and Unusual Activities	
7	Prepositions There Is/There Are Singular/Plural: Introduction	55	SIDE by SIDE	Gazette	115
	Places Around Town Locating Places Describing Neighborhoods Describing Apartments				

Have to Expressing Ability Occupations Looking for a Job Expressing Obligation

14

Future: Going to Time Expressions Want to

Invitations

127

139

141

Describing Future Plans and Intentions Expressing Wants Weather Forecasts Telling Time Making Predictions

by SIDE Gazette

Can

5 Past Tense: Regular Verbs Introduction to Irregular Verbs Past Actions and Activities Ailments Describing an Event Making a Doctor's Appointment

16

Past Tense: Yes/No Questions Short Answers WH-Questions More Irregular Verbs Time Expressions 149 Reporting Past Actions and Activities

Reporting Past Actions and Activities Giving Reasons Giving Excuses

17

To Be: Past Tense

157

165

Television Commercials Describing Physical States and Emotions Telling About the Past Biographies and Autobiographies

by SIDE Gazette

APPENDIX

Listening Scripts	167
Thematic Glossary	171
Cardinal Numbers	172
Irregular Verbs: Past Tense	172

INDEX

172

How to Say It! (Communication Strategies)

Meeting People	3
Greeting People	13
Checking Understanding	21
Attracting Someone's Attention	30
Calling Someone You Know	
on the Telephone	40
Introducing People	51
Expressing Gratitude	57
Complimenting	74
Hesitating	84
Starting a Conversation	95
Reacting to Information	103
Reacting to Bad News	111
Apologizing	123
Asking the Time	135
Saying How You Feel	142
Giving an Excuse	153
Recommending Products	159

Pronunciation

Linked Sounds	6
Reduced and	16
Reduced What are & Where are.	24
Deleted h	34
Yes/No Questions with or	44
Stressed and Unstressed Words	52
Rising Intonation to Check Understanding	66
Emphasized Words	76
Blending with does	86
Reduced of	96
Deleted h	106
Reduced to	114
Can & Can't	126
Going to & Want to	137
Past Tense Endings	148
Did you	156
Intonation of Yes/No Questions	
and WH-Questions	164



To Be: Introduction

Personal Information
 Meeting People

1 Aa	ВЪ	Cc	Dd	Ee	Ff	Gg
Hh	Ii	Jj	Kk	Ll	Mm	Nn
00	Pp	Qq	Rr	Ss	Tt	Uu
Vv	Ww	Xx	Yy	Zz		
20	12	3 4	5	67	8 9	9 10

VOCABULARY PREVIEW

1. alphabet



3. name

2. numbers




4. address



5. telephone number phone number

What's Your Name?



* What's = What is 235 = two thirty-five 741-8906 = seven four one – eight nine "oh" six

Answer these questions.

- 1. What's your name?
- 2. What's your address?
- 3. What's your phone number?
- 4. Where are you from?

Now practice with other students in your class.

ROLE PLAY A Famous Person

Interview a famous person. Make up addresses, phone numbers, and cities. Use your imagination! Practice with another student. Then present your role play to the class.



A. What's your name? **B.** My name is ______ _____ address? A. B. . A. ______ phone number? B. **A.** Where are you from? B.





the president* of your country



a famous actor

a famous actress





Meeting People

- A. Hello. My name is Peter Lewis.
- B. Hi. I'm Nancy Lee. Nice to meet you.
- A. Nice to meet you, too.

Practice conversations with other students.



* president/prime minister/leader

READING



My name is David Carter. I'm American. I'm from San Francisco.

WHAT'S YOUR NAME?



My name is Mrs. Grant. My phone number is 549-2376.




My name is Ms. Martinez. My telephone number is (213) 694-5555. My fax number is (213) 694-5557.



My name is Peter Black. My address is 378 Main Street, Waterville, Florida. My license number is 921DCG.



My name is Susan Miller. My apartment number is 4-B.



My name is Mr. Santini. My e-mail address is TeacherJoe@worldnet.com.*



* "TeacherJoe at worldnet-dot-com"

My name is William Chen. My address is 294 River Street, Brooklyn, New York. My telephone number is 469-7750. My social security number is 044-35-9862.





Матсн

- ____ **1.** name
- 2. address
- ____ **3.** phone number
- ____ 4. apartment number
- ____ **5.** social security number
- **6.** e-mail address

- a. 549-2376
- b. 4-B
- c. TeacherJoe@worldnet.com
- d. William Chen
- e. 378 Main Street
- f. 044-35-9862

LISTENING

Listen and choose the correct answer.



- 1. a. Mary Black b. Mrs. Grant
- 2. a. 265 River Street
- b. 265 Main Street 3. a. 5-C
 - b. 9-D

- **4.** a. 295-4870
 - b. 259-4087
- **5.** a. 032-98-6175 b. 032-89-6179
- 6. a. maryb@worldnet.com b. garyd@worldnet.com

INTERVIEW Spelling Names

Practice the conversation.



- A. What's your last name?
- B. Kelly.
- A. How do you spell that?
- **B.** *K*-*E*-*L*-*L*-*Y*.
- A. What's your first name?
- B. Sarah.
- A. How do you spell that?
- **B.** S-A-R-A-H.

Now interview students in your class.

	LAST NAME	FIRST NAME
1.		
2.		
3.		
4.		
5.		
6.		
7.		
8.		

PRONUNCIATION Linked Sounds

Listen. Then say it. My name is Maria. My address is 10 Main Street. My apartment number is 3B. Say it. Then listen. My name is David. My address is 9 River Street. My phone number is 941-2238.

JOURNAL in your journal.	olameren
	My name is My address is
Assument	My phone number is
	0.0 a

CHAPTER SUMMARY

GRAMMAR

TO BE

I am from Mexico City. (I am)
What's your name? (What is) My name is Maria.
Where are you from?

KEY VOCABULARY

PERSONAL INFORMATION

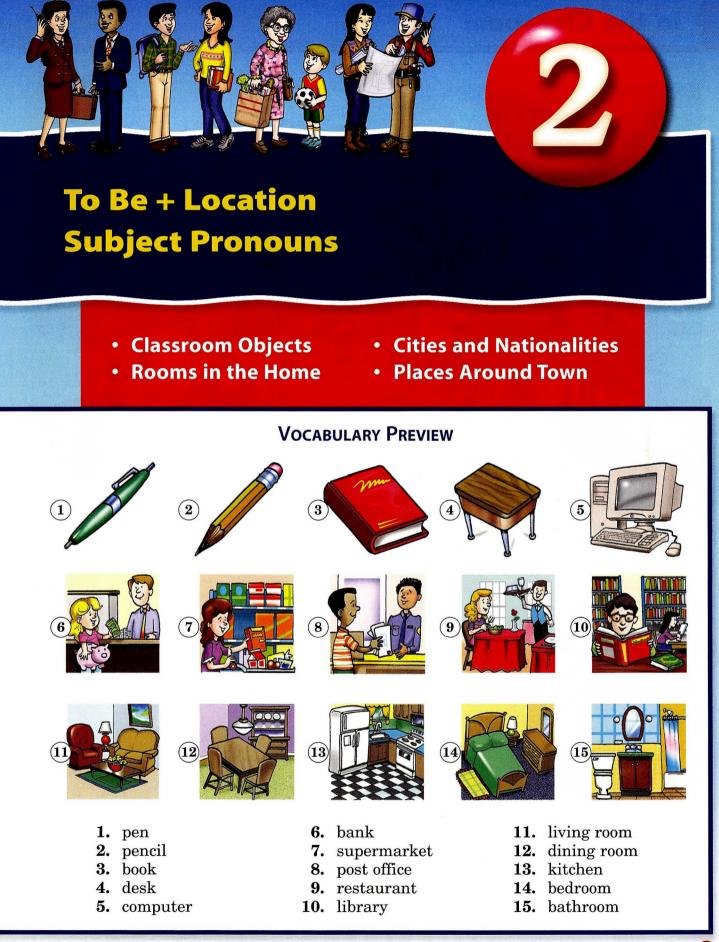
name first name last name address e-mail address telephone number phone number apartment number fax number

MEETING PEOPLE Hello. Hi.


My name is _____. I'm _____.

Nice to meet you. Nice to meet you, too.

6



In the Classroom



- **1.** pen
- 2. book
- 3. pencil
- 4. notebook
- 5. bookshelf
- globe
 map
- 8. board
- **9.** wall

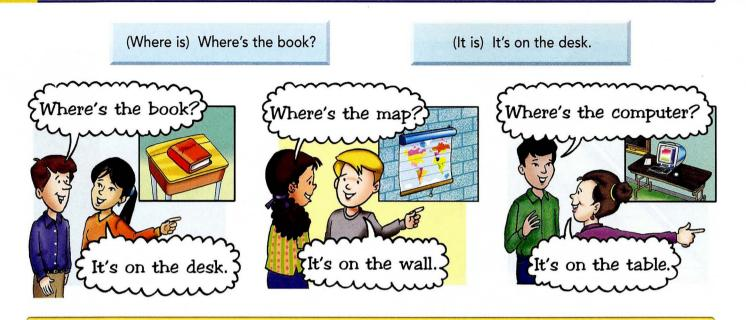
10. clock


13. table

- 11. bulletin board 12. computer
- 14. chair 15. ruler
- 16. desk
- 17. dictionary

8

Where Is It?





1. Where's the pen?



4. Where's the ruler?



7. Where's the notebook?






2. Where's the board?



5. Where's the pencil?



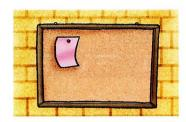
8. Where's the dictionary?



3. Where's the globe?




6. Where's the clock?



9. Where's the bulletin board?

Work with another student. Make a list of all the objects in your classroom. Present your list to the class. Who has the best list?

9



1. living room


At Home

- 2. dining room
 3. kitchen

- 4. bedroom
- 5. bathroom
- 6. attic

- **7.** yard
- 8. garage
- 9. basement

Where Are You?





1. Where are you?



4. Where are you?



7. Where are you?



2. Where are you?



5. Where are Mr. and Mrs. Park?



8. Where are you and Ben?



3. Where are Jim and Pam?



6. Where are you?



9. Where are Mr. and Mrs. Hernandez?



* Where's = Where is



1. Where's Tim?



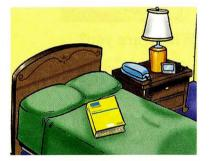
4. Where's Peggy?



7. Where's Ellen?



2. Where's Rosa?



5. Where's the telephone book?



8. Where's Kevin?



3. Where's the newspaper?




6. Where's Harry?



9. Where's the cell phone?



READING



THE STUDENTS IN MY ENGLISH CLASS

The students in my English class are very interesting. Henry is Chinese. He's from Shanghai. Linda is Puerto Rican. She's from San Juan. Mr. and Mrs. Kim are Korean. They're from Seoul.

George is Greek. He's from Athens. Carla is Italian. She's from Rome. Mr. and Mrs. Sato are Japanese. They're from Tokyo. My friend Maria and I are Mexican. We're from Mexico City.

Yes, the students in my English class are very interesting. We're from many different countries . . . and we're friends.



TRUE OR FALSE?

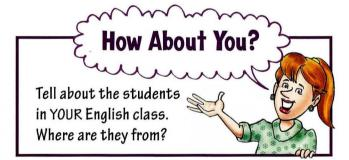
- ____ **1.** Linda is Korean.
- ____ **2.** George is Greek.
- ____ **3.** Henry is from Mexico City.
- ____ 4. Mr. Kim is from Seoul.
- ___ **5.** Carla is Chinese.
- **6.** The students in the class are from many countries.

How to Say It!

Greeting People

- A. Hi. How are you?
- B. Fine. And you?
- A. Fine, thanks.

Practice conversations with other students.





Ask and answer questions based on these pictures.



1. _____ Albert?

LIBRARY

4.



2. _____ Carmen?

AR

you?



3. _____ Walter and Mary?

- MOVIE THEATER
- 6. _____ Kate?




_ you?

5.

8.


7. _____ Mr. and Mrs. Lee?





_____ monkey?



Now add people and places of your own.







14 (

READING



ALL THE STUDENTS IN MY ENGLISH CLASS ARE ABSENT TODAY

All the students in my English class are absent today. George is absent. He's in the hospital. Maria is absent. She's at the dentist. Mr. and Mrs. Sato are absent. They're at the social security office. Even our English teacher is absent. He's home in bed!

What a shame! Everybody in my English class is absent today. Everybody except me.

How About You?

Tell about YOUR English class:

Which students are in class today?

Which students are absent today?

in

Where are they?

READING *CHECK-UP*

WHAT'S THE ANSWER?

- 1. Where's George?
- 2. Where's Maria?
- 3. Where are Mr. and Mrs. Sato?
- 4. Where's the English teacher?

LISTENING

WHAT'S THE WORD?

Listen and choose the correct answer.

- 1. a. bank
- 2. a. hospital
- 3. a. He's
- 4. a. He's
- 5. a. We're
- 6. a. We're
- b. libraryb. She'sb. She's

b. park

- b. They're
- b. They're

WHERE ARE THEY?

Listen and choose the correct place.

- **1.** a. living room
- 2. a. bathroom
- 3. a. garage
- 4. a. bathroom
- 5. a. kitchen
- 6. a. bedroom
- b. dining room
- b. bedroom
- b. yard
- b. bedroom
- b. living room
- b. basement
- 15

PRONUNCIATION Reduced and

Mr. and Mrs.

Listen. Then say it. Mr. and Mrs. Jones Mr. and Mrs. Park Jim and Pam You and Ben Say it. Then listen. Mr. and Mrs. Lee Mr. and Mrs. Miller Walter and Mary Jim and I



Work with another student. Draw a picture of your classroom. Label all the objects.



Draw a picture of your apartment or house. Label the rooms.

CHAPTER SUMMARY

GRAMMAR

Subject Pronouns To Be + Location

	am	1?
Where	is	he? she? it?
	are	we? you? they?

KEY VOCABULARY

globe

map

pen pencil

ruler

table

wall

notebook

CLASSROOM OBJECTS

(I am)	l'm	
(He is)	He's	
(She is)	She's	and the second second
(It is)	lt's	in the kitchen.
(We are)	We're	A CAR
(You are)	You're	.748
(They are)	They're	

PLACES AT HOME
attic
basement
bathroom
bedroom
dining room
garage
kitchen
living room
yard

PLACES AROUND TOWN bank hospital library movie theater park post office restaurant supermarket zoo

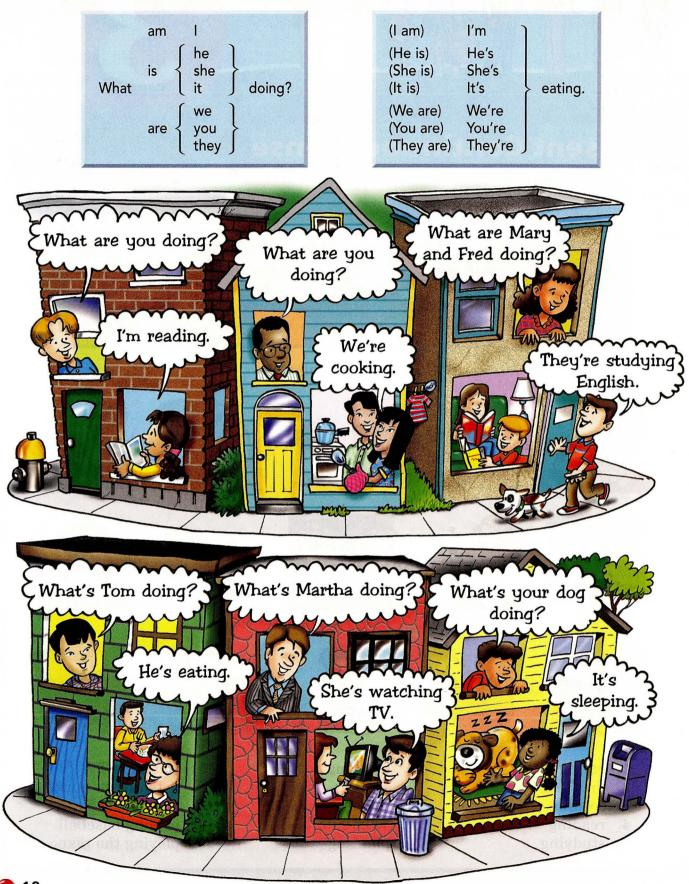
GREETING PEOPLE

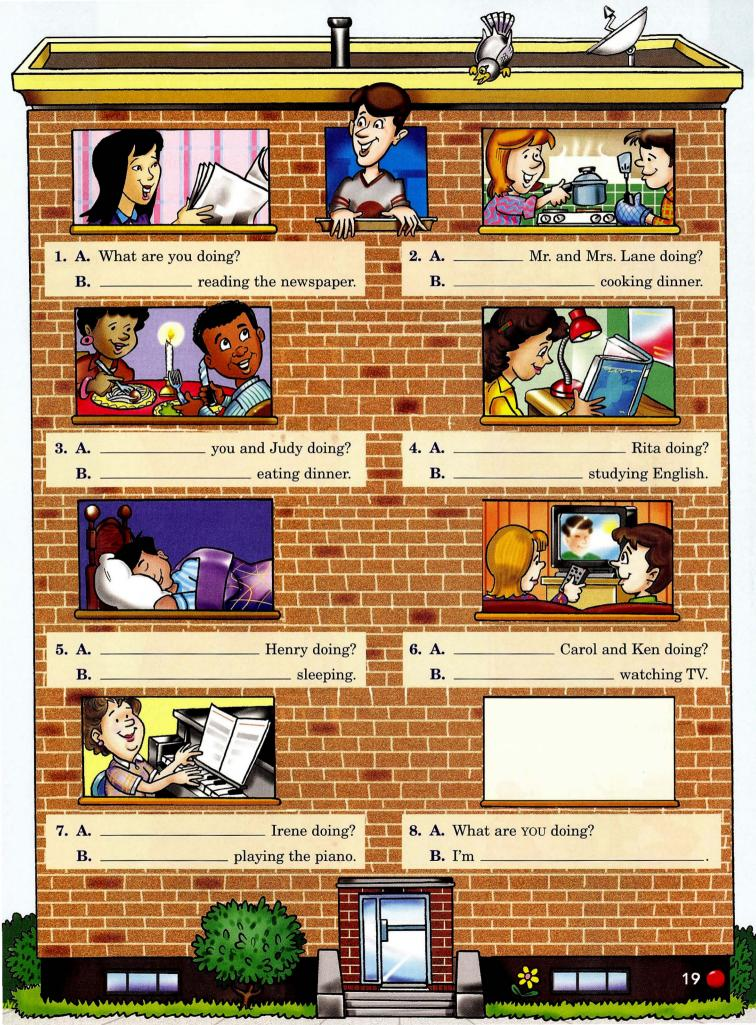
Hi. How are you? Fine. And you? Fine, thanks.





What Are You Doing?





What's Everybody Doing?



- A. Where's Walter?
- **B.** He's in the kitchen.
- **A.** What's he doing?
- B. He's eating breakfast.



1. Karen park eating lunch



3. you bedroom playing the guitar



5. Gary and Jane yard playing baseball



2. Mr. and Mrs. Clark dining room eating dinner



4. you living room playing cards



6. Miss Baker cafeteria drinking milk



7. you library studying English



9. Marvin bathroom singing




11. your friend park listening to music



8. Ms. Johnson classroom teaching mathematics



10. Martha hospital watching TV



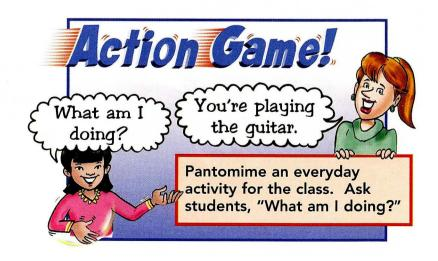
12.

How to Say It!


Checking Understanding

- A. Where's Walter?
- **B.** He's in the kitchen.
- A. In the kitchen?
- B. Yes.

Practice conversations with other students.



READING



IN THE PARK

The Jones family is in the park today. The sun is shining, and the birds are singing. It's a beautiful day!

Mr. Jones is reading the newspaper. Mrs. Jones is listening to the radio. Sally and Patty Jones are studying. And Tommy Jones is playing the guitar.

The Jones family is very happy today. It's a beautiful day, and they're in the park.

AT HOME IN THE YARD

The Chen family is at home in the yard today. The sun is shining, and the birds are singing. It's a beautiful day!

Mr. Chen is planting flowers. Mrs. Chen is drinking lemonade and reading a book. Emily and Jason Chen are playing with the dog. And Jennifer Chen is sleeping.

The Chen family is very happy today. It's a beautiful day, and they're at home in the yard.



TRUE OR FALSE?

- ____ 1. The Jones family is at home in the yard today.
- **2.** Mrs. Chen is planting flowers.
- ____ **3.** Patty Jones is studying.
- **4.** Jason Chen is reading a book.
- **5.** The Chen family is singing.
- **6.** The Jones family and the Chen family are very happy today.

Q & A

Using this model, make questions and answers based on the stories on page 22.

- A. What's Mr. Jones doing?
- B. He's reading the newspaper.

LISTENING


Listen and choose the correct answer.

- 1. a. She's studying. b. I'm studying.
- a. He's eating.
 b. She's eating.
- a. He's watching TV.
 b. She's watching TV.

- 4. a. We're cooking dinner.
 - b. They're cooking dinner.
- a. We're planting flowers.
 b. They're planting flowers.
- 6. a. You're playing baseball.b. We're playing baseball.

IN YOUR OWN WORDS

FOR WRITING AND DISCUSSION



PRONUNCIATION Reduced What are & Where are

Listen. Then say it. What are you doing? What are Jim and Jane doing? Where are Mary and Fred? Where are you and Judy? Say it. Then listen. What are they doing? What are Carol and Ken doing? Where are Mr. and Mrs. Lane? Where are you and Henry?



CHAPTER SUMMARY

(I am)

(He is)

(She is)

(We are)

(You are)

(They are)

(It is)

l'm

He's

She's

We're

You're

They're

eating.

lt's

GRAMMAR

PRESENT CONTINUOUS TENSE

What	am	1	doing?
	is	he she it	
	are	we you they	

KEY VOCABULARY

EVERYDAY ACTIVITIES

cooking dinner drinking milk/lemonade eating breakfast/lunch/dinner listening to music/the radio planting flowers playing cards playing baseball playing the guitar/the piano

reading a book/the newspaper singing sleeping studying English swimming teaching watching TV

CHECKING UNDERSTANDING In the kitchen?





SIDE by SIDE Gazette